

Letchworth State Park INTERPRETIVE PROGRAMS Autumn 2022 Calendar



Witch Hazel

All programs led by various interpretive staff except as noted (cb) Conrad Baker, (db) Douglas Bassett, (ml) Mike Landowski, (ao) Anne O'Reilly

Humphrey Nature Center (HNC) hours are 10:00 am - 5:00 pm Closed Tuesday & Wednesday in November & December

PAGE 1



OCTOBER

- 1 31 WILDFLOWER DISPLAY. FING. (10:00 am - 5:00 pm)
- 1 31 •NATURE TABLE Seasonal. FING. (10:00 am - 5:00 pm)
- 1 Sat •10:00 am **HIGHBANKS HIKE.** Meet at Mt. Morris Entrance Gate. Will caravan. Bring a lunch. (3-4 hours, 3 miles) (db)
- 2 Sun 10:00 am **FINGER LAKES TRAIL HIKE** - Waterfalls Section. Meet at the Parade Grounds parking lot. Bring a lunch. Will caravan. (3-4 hours, 2 miles). (db)
- 3 Mon 10:30 am KNEE-HIGH NATURALIST **PROGRAM.** ENC. (1 hour, on site) (ao)
- 4 Tue •1:30 pm **HOME ECOLOGIST Tier 1 Basic Leaf Identification.** Families with children ages 6-12+. (1½ hours)
- 5 Wed •1:30 am WEEKDAY NATURE WALK -Middle Gorge (#1) Trail. Meet in front of Lower Falls Restaurant, Will caravan. (2 hours, 1 mile). (db)
- 6 Thu •5:30 pm CREPUSCULAR WALK Waxing Moon Along the River. Meet at Lower Falls Restaurant Parking Lot. (2-3 hours, 1 mile) (db)
- 8 Sat •10:00 am **HOW THE GORGE WAS** FORMED - STORY OF THE PARK. Meet at Inspiration Point parking lot. (1 hour, ¼ mile)
 - •1 pm 5 pm NATURE INFORMATION **STAND.** Displays at Archery Field Overlook. Rain location FING.
- 9 Sun •10:00 am **GEOLOGY WALK.** Meet at Lower Falls parking lot, past Cabin area "B". Lots of steps and muddy spots. (2 hours, 1 mile)
 - •1 pm 5 pm NATURE INFORMATION **STAND.** Displays at Archery Field Overlook. Rain location EMC.
- 10 Mon 10:00 am **HEART OF THE PARK NATURE WALK.** Meet at the Museum.

The following RELATIVE RATING SYSTEM is applied to the programs. Most are appropriate for families. All programs are ● I except as noted.

Terrain

- easy (shortest time, near level, on trail)
- more difficult (intermediate)
- ◆ most difficult (longest time, steeper banks, or off trail) Presentation of subject matter (geared to audience)
 - **I** introductory level
 - II secondary level

(2 hours, 1 mile) (db)

- •1 pm 5 pm NATURE INFORMATION **STAND.** Displays at Archery Field Overlook. Rain location FING.
- 12 Wed •1:30 pm WEEKDAY NATURE WALK -Lower Gorge (#1) Trail. Meet at Wolf Creek parking lot. Will caravan. (2 hours, 1 mile) (db)
- 13 Thu •1:30 pm **HOME ECOLOGIST Tier 2** Intermediate Leaf Identification. Families with children ages 6-12+. (1½ hours)
- 15 Sat •1:00 pm **SATURDAY NATURE OUTINGS** -Leaf Peeping Walk. ENC. (1 hour, ½ mile)
- 17 Mon 10:30 am KNEE-HIGH NATURALIST PROGRAM. ENC. (1 hour, on site) (ao)
- 19 Wed 10:00 am WEEKDAY NATURE WALK - Lee's Landing. Meet at Lower Falls Restaurant Parking Lot. Bring a lunch. (3 hours, 1 mile) (db)
- 22 Sat •10:00 am A WALK ON THE WILD SIDE - Dishmill Creek Area. Meet at Parade Grounds parking lot. Deer paths only. Brush and poison ivy. Will caravan. Bring a lunch. (3 hours, 2 miles) (db) ■
- 26 Wed •1:30 pm WEEKDAY NATURE WALK St. Helena: Ghost Town of the Genesee. Meet at lowest St. Helena parking lot. (2 hours, 1 mile) (db)
- 27 Thu •1:30 pm **HOME ECOLOGIST Tier 3** Advanced Leaf Identification. Families with children ages 6-12+. (1½ hours (db)















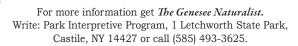





















Letchworth State Park INTERPRETIVE PROGRAMS Autumn 2022 Calendar

All programs led by various interpretive staff except as noted (cb) Conrad Baker, (db) Douglas Bassett, (ml) Mike Landowski, (ao) Anne O'Reilly

Humphray Natura Cantar (HNC) hours are 10:00 am - 5:00 pm Closed Tuesday & Wednesday in November & December





OCTOBER

29 Sat •1:00 pm **SATURDAY NATURE OUTINGS – Halloween Walk.** ENC. (1 hour, ½ mile)

NOVEMBER

- 1 30 **WILDFLOWER DISPLAY.** ∰**.** (10:00 am 5:00 pm)
- 1 30 •NATURE TABLE Seasonal. FING. (10:00 am 5:00 pm)
- 1 Tue •1:30 pm **HOME ECOLOGIST Tier 1 Pond Life Basic Fish & Fall Plants.** Families with children ages 6-12+. (1½ hours)
- 2 Wed •1:30 pm **OLD GROWTH FOREST VISIT Trestle Woods (impressive White Oak & Sugar Maple).** Meet at Portageville Entrance Gate. Brush and uneven terrain. Bring a lunch. Will caravan. (3-4 hours, 1-2 miles) (db)
- 6 Sun •10:00 am **BIG TREE TOUR Part I.** Meet at Mt. Morris entrance gate. Car tour and short walks. Bring a lunch. (3 hours, 1 mile) (db)
- 7 Mon 10:30 am **KNEE-HIGH NATURALIST PROGRAM.** ENG. (1 hour, on site) (ao)
- 8 Tue •4:30 pm **CREPUSCULAR WALK Full Moon Over Canyon.** Meet at Archery Field
 Overlook. Bring a flashlight and a picnic
 supper. (2-3 hours, 1mile) (db)
- 9 Wed •1:30 pm **OLD GROWTH FOREST VISIT – St. Helena Woods (tallest tree in Park).**Meet at Upper St. Helena parking lot. Brush and steep terrain. Bring a lunch. Will caravan. (3-4 hours, 1-2 miles) (db)
- 12 Sat •10:00 am **PROJECT FEEDERWATCH.** Meet at ENG. (10a-5p, on site)
 - 1:00 pm SATURDAY NATURE OUTINGS November Walk. HANG. (1 hour, ½ mile)
- 13 Sun •10:00 am **PROJECT FEEDERWATCH.**Meet at ENG. (10a-5p, on site)
 - 10:00 am **BIG TREE TOUR Part II.** Meet at Sycamore (#22) Trailhead on River Road

The following RELATIVE RATING SYSTEM is applied to the programs. Most are appropriate for families. All programs are lacktriangle I except as noted.

Autumn

Nuts

Terrain

- easy (shortest time, near level, on trail)
- more difficult (intermediate)
- ◆ most difficult (longest time, steeper banks, or off trail)

 Presentation of subject matter (geared to audience)
 - ${\bf I} \ \ introductory \ level$
 - II secondary level

just south of Picket Line Road junction. Brushy areas and uneven & steep terrain. Bring a lunch. (3 hours, 2 miles) (db) ■

- 16 Wed •10:00 am OLD GROWTH FOREST VISIT

 Museum Woods (tallest pines). Meet at Museum. Brush and steep terrain. Bring a lunch. Will caravan.
 (3-4 hours, 1-2 miles) (db)
- 17 Thu •1:30 pm **HOME ECOLOGIST Tier 2 Pond Life Aquatic Insects.** Families with children ages 6-12+. (1½ hours)
- 19 Sat •10:00 am **PROJECT FEEDERWATCH.**Meet at ENG. (10a-5p, on site)
- 20 Sun •10:00 am **PROJECT FEEDERWATCH.**Meet at ENG. (10a-5p, on site)
 - 10:00 am **BIG TREE TOUR Part III.** Meet at Castile Entrance Gate. Car tour and short walks. Bring a lunch.
 (3 hours, 1 mile) (db)
- 21 Mon •10:30 am KNEE-HIGH NATURALIST PROGRAM. ENC. (1 hour, on site) (ao)
- 23 Wed •10:00 am **OLD GROWTH FOREST VISIT Dehgayasoh Valley Woods (ancient hemlock grove).** Meet at ∰MG. Brush and steep terrain. Bring a lunch. Will caravan. (3-4 hours, 1-2 miles) (db) ■
- 26 Sat •10:00 am **PROJECT FEEDERWATCH.**Meet at ENG. (10a-5p, on site)
 - 1:00 pm SATURDAY NATURE OUTINGS Waterfalls Walk. EMG. (2½ hours, 2½ miles)











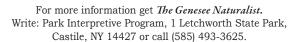








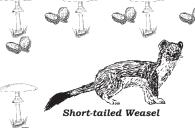






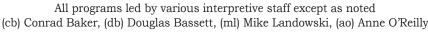






Letchworth State Park INTERPRETIVE PROGRAMS Autumn 2022 Calendar

Giant Puffball



নিজ্যা মিন্তা তিলালৈ (নিমতি) hours are 10:00 am - 5:00 pm Closed Tuesday & Wednesday in November & December

PAGE 3

NOVEMBER

- 27 Sun •10:00 am **PROJECT FEEDERWATCH.**Meet at ENG. (10a-5p, on site)
- 29 Tue •1:30 pm **HOME ECOLOGIST Tier 3 Pond Life History & Management.** Families
 with children ages 6-12+. (1½ hours)
- 30 Wed •10:00 am **OLD GROWTH FOREST VISIT – Cabin Bank Woods (Pignut 150'+).** Meet at Visitor Center. Steep terrain. Bring a lunch. Will caravan. (3-4 hours, 1-2 miles) (db)

DECEMBER

- 1 31 •NATURE TABLE Seasonal. FINC. (10:00 am 5:00 pm)
- 2 Fri •1:30 pm HOME ECOLOGIST Tier 1
 Reptiles & Amphibians Winter Survival
 Basic Concepts. Families with children
 ages 6-12+. (1½ hours)
- 3 Sat 10:00 am **PROJECT FEEDERWATCH.**Meet at ENG. (10a-5p, on site)
 - •3:30 pm **CREPUSCULAR WALK Waxing Moon Over the Pond.** Meet at Trailside Lodge. Bring a flashlight and picnic supper. (2-3 hours, 1 mile) (db)
- 4 Sun •10:00 am **PROJECT FEEDERWATCH.**Meet at W.G. (10a-5p, on site)
- 5 Mon 10:30 am **KNEE-HIGH NATURALIST PROGRAM.** ENC. (1 hour, on site) (ao)
- 7 Wed •10:00 am OLD GROWTH FOREST VISIT Strivings Woods (forest ash 46"x136'). Meet at Castile Entrance Gate. Bring a lunch. (3-4 hours,
- 10 Sat •10:00 am **PROJECT FEEDERWATCH.**Meet at ENG. (10a-5p, on site)
 - 1:00 pm SATURDAY NATURE OUTINGS Pine Tree Walk. Fine. (1 hour, ½ mile)
- 11 Sun 10:00 am **PROJECT FEEDERWATCH.**Meet at ENG. (10a-5p, on site)

The following RELATIVE RATING SYSTEM is applied to the programs. Most are appropriate for families. All programs are lacktriangle I except as noted.

Terrain

- easy (shortest time, near level, on trail)
- more difficult (intermediate)
- ◆ most difficult (longest time, steeper banks, or off trail)
 Presentation of subject matter (geared to audience)
 - ${\bf I} \ \ introductory \ level$
 - II secondary level
- 14 Wed •1:30 pm **HOME ECOLOGIST Tier 2 Reptiles & Amphibians Winter Survival - Park Species.** Families with children ages 6-12+. (1½ hours)
- 17 Sat •all day **48th ANNUAL LETCHWORTH- SILVER LAKE CHRISTMAS BIRD COUNT.**Interested persons should contact Douglas
 Bassett at 585-493-3625 prior to December
 17 for territory assignment.
 - 10:00 am **PROJECT FEEDERWATCH.**Meet at FING. (10a-5p, on site)
- 18 Sun •10:00 am **PROJECT FEEDERWATCH.**Meet at TOG. (10a-5p, on site)
- 19 Mon 10:30 am **KNEE-HIGH NATURALIST PROGRAM.** ENC. (1 hour, on site) (ao)
- 20 Tue •1:30 pm HOME ECOLOGIST Tier 3
 Reptiles & Amphibians Winter Survival
 Sensitive Species and Management
 Practices. Families with children ages
 6-12+. (1½ hours)
- 21 Wed •3:30 pm **CREPUSCULAR WALK Solstice Sunset.** Meet at River Road junction on Route 408 out of Mt. Morris toward Nunda. Bring a flashlight and a picnic supper. (3 hours, 2 miles) (db)
- 24 Sat •10:00 am **PROJECT FEEDERWATCH.**Meet at ENG. (10a-5p, on site)
- 25 Sun •HOLIDAY. FING closed.
- 31 Sat •10:00 am **PROJECT FEEDERWATCH.**Meet at ENC. (10a-5p, on site)























